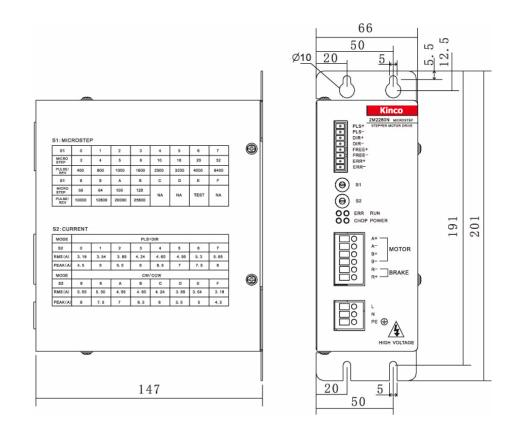
2M2280N

- Input Voltage 220VAC + 15% (50Hz/60Hz) (187~253VAC)
- Over-Voltage Protection 395VDC
- Under-Voltage Protection 200VDC
- Cooling Method (Fan Cooling)
- Operating Temperature 0 C- +40 C
- Operating Humidity 85%, RH
- (Non-Condensing or Water Drops) • Weight 1.5Kg
- Storage Temperature -20 C +70 C
- Ingress Protection IP20



The 2M2280N Series Stepper Driver provides improved dynamic drive performance. This series drive accepts 187~253VAC input, with up to 8 Amps per phase, and provides users with a step resolution of up to 25,600 steps per revolution. As an additional feature, this drive provides users with the ability to select an auto reduce current setting which helps reduce power consumption and motor heat, while improving motor lifetime. Also, the isolation inputs help minimize interference from external electrical equipment as well has improving performance.



(Units Are In mm)

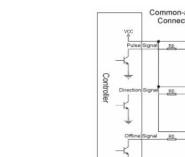
L011315

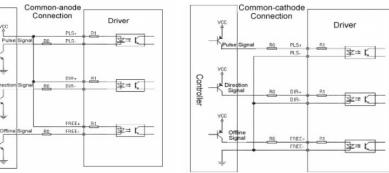


EATURES

2M2280N







Technical Specifications						
Input Voltage		220VAC + 15% (50Hz) (187-253VAC)				
Over-Voltage Protection		395VDC				
Under-Voltage Protection		200VDC				
Output Current		4.5-8A				
Micro Step		2-128				
Adaptable Motor	56, 86 a	nd 110 Series Two-Phase Bipolar Hybird Stepper Motors				
Input Signal	PLS(CW), DIR(CCW), A/B, FREE; Current Range: 6-16mA				
Output Signal	ER	R, Open Collector Output, Maximum Current: 20mA				
Control Signal Mode		PLS+DIR; CW/CCW, A+B				
Automatic Half Current	The Driver Will Reduce Phase Current of the Motor by A Half in 1.5 Seconds					
Protection	Over-Vo	oltage, Under-Voltage, Short Circuit and Heat Protection				
Dynamic Breaking Circuit	Absorb Regenerated Energy of Motor by Connecting to Power Resistor. Custom Function					
Technica	Technical Specifications (Environment)					
Cooling Method		Fan Cooling				
Operation Environment	Avoi	d the Environment with Great Amount of Metallic Powder, Oil Mist, or Erosive Gases				
Operation Humidity		85%, RH (Non-Condensing or Water Drops)				
Operation Temperature		0 C - +40C				
Storage Temperature		-20 C- +70 C				
Weight (Net)		1.5Kg				
Dimensions		201 x 147 x 66 mm				
Ingress Protection		IP20				



S1, Micro-Step: Switch for Subdivision and Test Running Function								
S1	0	1	2	3	4	5	6	7
Microstep	2	4	5	8	10	16	20	32
Pulse/Rev	400	800	1000	1600	2000	3200	4000	6400
S1	8	9	A	В	С	D	E	F
Microstep	50	64	100	128	NA	NA	TEST	NA
Pulse/Rev	10000	12800	20000	25600	INA	IN/A		INA

S2, Cu	S2, Current: Switch for Current and PLS/DIR, CW/CCW Setting							
Mode	PLS+DIR							
S2	0	1	2	3	4	5	6	7
Rms(A)	3.18	3.54	3.89	4.24	4.60	4.95	5.30	5.65
Peak (A)	4.5	5	5.5	6	6.5	7	7.5	8
Mode	CW/CCW							
S2	8	9	A	В	С	D	E	F
Rms(A)	5.65	5.30	4.95	4.60	4.24	3.89	3.54	3.18
Peak(A)	8	7.5	7	6.5	6	5.5	5	4.5

Mode	S1	S2	Method
Auto Run	E	0~F	Set S1=E, S2=0~F When Driver is Powered Off, Then Power on the Driver, The Motor Will Run at 60RPM Automatically.
PLS+DIR	0~B	0~7	Set S1=0-B, S2=0~7 When Driver is Powered Off, Then Power on the Driver, the Motor Will Run in PLS+DIR Mode.
CW/CCW	0~B	0~7	Set S1=0-B, S2=8-F When Driver is Powered Off, Then Power pm the Driver, the Motor Will Run in CW/CCW Mode
Half Current	F	С	
Full Current	F	D	Set S1 and S2 as the "MODE Settings (as the Left Table)" When Driver is Powered Off. Then Power On the Driver, the 4 LED's
Step Smooth Filter Enable	F	F	Will Run as: RUN LED Blinks, POWER LED is Green, ERR LED is Red, CHOP LED is Off. It Means the Mode Setting is Succeed,
Step Smooth Filter Disable	F	E	Then Restart the Driver, the Driver Will Work in Setting Mode.